

News Assembly Components



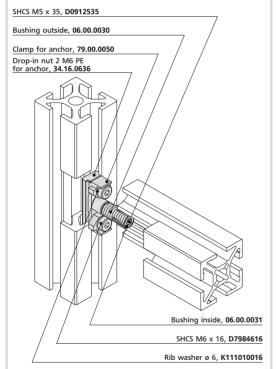


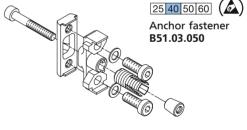
Assembly Components


Anchor fasteners

Screw on and go

The Anchor fastener is a patented, new fastener type that can be used without any profile services. The anchor fastener is inserted into the series 40 ø 10 mm drilled hole and tensioned by means of a screw. The lateral anchors fix the fastener to the other profile, on the one hand, and ensure torsional rigidity, on the other.





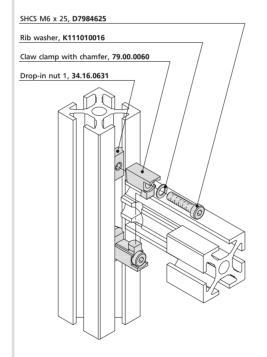


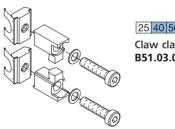


Claw clamps

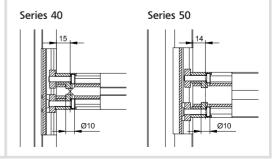
For retrofitting

Claw clamps are a versatile patented connector type for use with profiles of series 40 and 50. They allow for easy tightening of screws in the slots and provide the option of retrofitting; therefore they are suitable for a wide range of applications. They can be inserted into profiles with two, four, eight, or "n" slots. For this type of connection, standard end machining with a drill hole of ø 10 mm and an edge spacing of 15 mm for series 40 and 14 mm for series 50 is required.









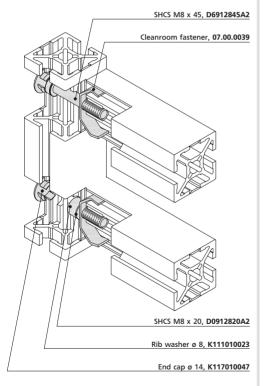


Assembly Components

Cleanroom fasteners

Torsional rigidity for cleanrooms

Cleanroom fasteners are patented connectors by mk, which ensure torsional rigidity in addition to safe connection of series 40 cleanroom profiles. The fastener is clipped into the face side of a profile equipped with a threaded insert. By screw-fastening the profiles with each other, the connector is tensioned in the sealed slot and thus displaces the parting slot in that area. This results in particularly tight form closure.









Cleanroom fastener, Stainless steel 07.00.0039 B51.03.100



End cap for drilled hole ø 14 mm gray K117010047 black K117010048 beige K117010049

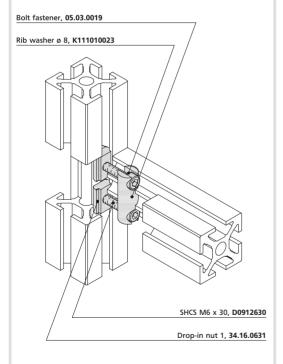
Instead of a end cap, a drop of adhesive can be used for sealing the drilled hole. The advantage is, that adhesive does not allow for dirt to be traps and thus is perfectly suitable for use e.g. in cleanrooms.

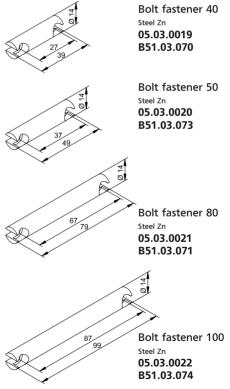


Bolt fasteners

Compact and super strong

Bolt fasteners are compact and very robust connectors. They can be used in situations, where the interference contours of an angle needs to be avoided but without compromising stability of the connection. For the use of bolt fasteners, end machining with Ø 14 mm at a distance of 20 mm from the edge is required. Thanks to the large range of variants, the fastener can be used with profile series 40 and 50.







Assembly Components

Nuts with spring steel sheet

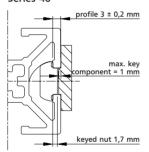
Bouncy allrounders

Nuts are the preferred mounting elements at mk in conjunction with angles, consoles, plates and T-slot accessory components. They are heavy-duty and tear-proof. The new variants of nut 1 are equipped with an additional spring steel sheet which fixes the nut in the profile slot and prevents it from sliding. Assembly of attachment elements vertically is much easier. In addition, the ESD variant ensures conductivity of the connection.

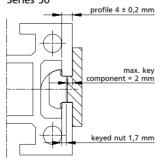
Drop-in nuts from mk are intended for later insertion in the profile slot e.g. if the front of the profile is already closed and the nuts 1 can no longer be inserted. The new variants are made of stainless steel and thus are corrosion-resistant.

Installation situation for drop-in nuts

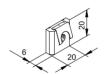
Series 40

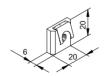


Series 50



The key height of the component to be fastened, e. g. an angle, must not exceed 1 mm with series 40 or 2 mm for series 50, since otherwise force closure between the profile and the nut is not properly obtained.









Steel Zn, with spring steel sheet, ESD

M6 **34.02.0050** M8 **34.01.0050**



Nut 1

Steel Zn, with spring steel sheet

M6 **34.02.0051** M8 **34.01.0051**







Drop-in nut 1

Stainless steel, with spring steel sheet, ESD

M5 34.16.0537 M6 34.16.0637 M8 34.16.0837

Selection of assembly components



	Angle	Angle Angle		Claw clamps		Bolt fasteners		Cleanroom	
	(one side)	(two sides)	Anchor fasteners	Profiles 40 x 40	Profiles 50 x 50	Profiles 40 x 40	Profiles 50 x 50	fasteners	
Force-bearing capacity	1000 N	2000 N	1200 N	1200 N	1200 N	1200 N	1200 N	900 N	900 N
Moment of resistance	200 Nm	250 Nm	40 Nm	50 Nm	70 Nm	60 Nm	80 Nm	20 Nm	70 Nm
Moment of torsional resistance	20 Nm	80 Nm	5 Nm	10 Nm	15 Nm	15 Nm	20 Nm	15 Nm	20 Nm
End machining	none	none	none	ø 10 mm	ø 10 mm	ø 14 mm	ø 14 mm	Stepped drill hole ø 14/9 mm	Stepped drill hole ø 14/9 mm
Retrofitting assembly between profiles	yes	yes	no	yes	yes	yes	yes	no	no
Subsequent	yes	yes	yes	yes	yes	yes	yes	no	no

Screw size	M5	М6	M8
Pre-tension force [N]	6000	9000	16500
Tightening torque [Nm]	6	10	25
Max. operating force in axial direction (static) [N]	1800	2500	4800
Max. operating force in axial direction (dynamic) [N]	900	1500	3400
Friction closure max. [N]	400	630	1100

The specified values are applicable for screws of strength category 8.8 with μ = 0.14. The operating force values apply for centered forces in axial direction. Tightening factors must be separately taken into account.

Other than the maximum values from applicable literature, the maximum values for operating force and friction closure include a safety factor of $s_0 \geq 2$ (for static and oscillating loads). Other safety factors are recommended for changing load directions $s_0 \geq 3$, for dynamic loads $s_0 \geq 4$, and for vibrations and impacts $s_0 \geq 5$.



Maschinenbau Kitz GmbH Headquarters of the mk Technology Group

> Glockenstraße 84 53844 Troisdorf Germany Phone +49 228 4598-0

Fax +49 228 453145

www.mk-group.com info@mk-group.com